
Making Light Work of Window Cleaning: The Ultimate Guide to Effortless Sparkle

Windows are the eyes of your home, letting in the beauty of the outside world and enhancing the ambiance within. However, keeping them sparkling clean can be a daunting task. With our comprehensive guide, we'll reveal insider tips and expert techniques to make window cleaning a breeze.

The Essential Supplies

Before embarking on your cleaning adventure, gather these essential supplies:



The Role of the Pole: Making light work of window cleaning by Ton Viet Ta

★ ★ ★ ★ ★ 4.5 out of 5 Language : English File size : 1497 KB Text-to-Speech : Enabled Enhanced typesetting: Enabled Word Wise : Enabled Print length : 90 pages Lending : Enabled Screen Reader : Supported



 Squeegee: A long-handled squeegee with a rubber blade will efficiently remove water streaks for a flawless finish.

- Soft Cloths or Microfiber Towels: Use lint-free and absorbent cloths for cleaning and drying to avoid smudges and lint.
- Cleaning Solution: Choose a glass cleaner specifically designed for windows to avoid streaks and residue. Homemade solutions of vinegar or lemon juice can also be effective.
- Extension Pole (Optional): For high windows or hard-to-reach areas, an extension pole can extend your reach and make cleaning easier.
- Ladder (if necessary): Use a stable ladder for cleaning windows on higher levels, ensuring safety precautions are taken.

Expert Cleaning Techniques

Follow these proven techniques for effortless window cleaning:

- Remove Loose Dirt: Before applying cleaning solution, wipe down the windows with a dry microfiber cloth to remove loose dirt and dust.
- 2. **Apply Cleaning Solution**: Apply the cleaning solution to a soft cloth or sponge and gently wipe the window in a circular motion. Avoid using excessive solution that may leave streaks.
- 3. **Squeegee Away Excess Water**: Hold the squeegee at a 45-degree angle to the window and move it down the surface in smooth, overlapping strokes. Remove any remaining water streaks with a clean cloth.
- 4. **Dry and Buff**: Use a clean microfiber towel to dry the window thoroughly and buff it to a sparkling finish. This removes any lint or residue left behind.

 Clean Frames and Tracks: Don't forget to clean the window frames and tracks with a damp cloth and a soft brush to remove dirt and grime.

Tips for Effortless Cleaning

Discover these insider tips for making window cleaning even easier:

- Clean on a Cloudy Day: Direct sunlight can cause cleaning solution to evaporate too quickly, leaving streaks. Choose overcast days for optimal cleaning results.
- Work in Sections: Divide large windows into smaller sections to avoid the solution drying before you can squeegee it off.
- Use a Dish Soap Solution: For heavily soiled windows, add a teaspoon of dish soap to a gallon of warm water for extra cleaning power.
- Remove Hard Water Stains: If your windows have stubborn hard water stains, apply a mixture of equal parts white vinegar and water to the affected areas. Leave it on for a few minutes before cleaning as usual.
- Prevent Streaking: To prevent streaks, use a clean squeegee blade each time and rinse it frequently in clean water.


Recommended Products

Invest in high-quality products to enhance your window cleaning experience:

 Ettore Window Cleaning Kit: This kit includes a professional-grade squeegee, microfiber cloths, and cleaning solution for comprehensive window cleaning.

- Windex Crystal Rain Glass Cleaner: This streak-free glass cleaner leaves windows sparkling with a fresh scent.
- OXO Good Grips Window Cleaning Brush: This ergonomic brush features soft bristles for gentle cleaning of delicate window frames.
- Reach & Clean Window Cleaning System: This innovative system allows you to clean windows up to 20 feet high from the ground for safe and efficient cleaning.
- Libman Window Cleaning Mitts: These convenient mitts allow you to clean both sides of the glass simultaneously, saving time and effort.


With the right tools, techniques, and a little elbow grease, window cleaning can be a transformative experience for your home. By following the tips and tricks outlined in this guide, you'll achieve sparkling windows that illuminate your living spaces and add a touch of brilliance to your daily life. Embrace the joy of effortless window cleaning and enjoy the stunning results it brings.



The Role of the Pole: Making light work of window cleaning by Ton Viet Ta

★ ★ ★ ★ 4.5 out of 5 : English Language File size : 1497 KB Text-to-Speech : Enabled Enhanced typesetting: Enabled Word Wise : Enabled : 90 pages Print length Lending : Enabled Screen Reader : Supported






Large Collieries Iron Mines Stone Iron And Tinplate Works: Unveiling the Heart of the Industrial Revolution



Step back in time and witness the transformative power of the Industrial Revolution. "Large Collieries Iron Mines Stone Iron And Tinplate Works" is a...



Unlocking the Secrets of Woody Plants: An In-Depth Exploration with Stephen Pallardy's Physiology of Woody Plants

: Embark on a captivating journey into the enigmatic world of woody plants with Stephen Pallardy's masterpiece, Physiology of Woody Plants. This comprehensive tome delves into...