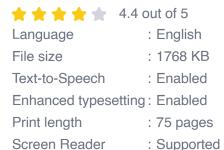
Price Forecasting Models for First Financial Northwest Inc FFNW Stock: Empowering Informed Investment Decisions



Price-Forecasting Models for First Financial Northwest, Inc. FFNW Stock (NASDAQ Composite Components

Book 1351) by Ton Viet Ta





Navigating the dynamic stock market landscape requires a blend of analytical prowess and forward-thinking strategies. Accurate price forecasting models play a pivotal role in deciphering market trends, enabling investors to make informed decisions that maximize returns. This comprehensive article delves into the world of price forecasting models, specifically tailored for First Financial Northwest Inc FFNW stock on the Nasdaq exchange. By harnessing the power of these models, investors can gain a competitive edge in predicting stock price movements, mitigating risks, and optimizing their investment portfolios.

The Significance of Price Forecasting Models

In the realm of stock market investing, the ability to forecast future price movements is akin to having a crystal ball. Price forecasting models offer investors a structured and data-driven approach to predicting stock prices, leveraging historical data, market trends, and economic indicators. These models play a crucial role in:

- Identifying potential investment opportunities
- Optimizing entry and exit points for stock trades
- Managing risk exposure and minimizing losses
- Developing tailored investment strategies
- Stay ahead of market fluctuations and make informed decisions

Exploring Price Forecasting Techniques

The landscape of price forecasting models is vast, each technique offering unique strengths and nuances. Some of the most commonly employed methods include:

- Time Series Analysis: This technique analyzes historical price data to identify patterns and trends, enabling predictions of future price movements.
- 2. **Econometric Modeling**: By incorporating economic factors, econometric models seek to explain the relationship between stock prices and macroeconomic variables.
- 3. **Technical Analysis**: Technical analysts rely on historical price charts and trading volume data to identify patterns and trends that can signal potential price movements.

4. **Machine Learning Algorithms**: Leveraging advanced algorithms, machine learning models can learn from historical data and make predictions based on complex patterns.

Customizing Models for FFNW Stock

While generic price forecasting models provide a valuable starting point, customization is key to maximizing the accuracy of predictions for specific stocks. To effectively forecast FFNW stock prices, consider the following factors:

- Company-Specific Fundamentals: Analyze FFNW's financial statements, industry trends, and competitive landscape.
- Market Conditions: Monitor overall market sentiment, economic indicators, and geopolitical events that can impact stock prices.
- Historical Price Data: Utilize historical price data to identify patterns and trends specific to FFNW stock.
- Analyst Recommendations: Consider insights from industry analysts who provide research and recommendations on FFNW stock.

Applications and Benefits of Price Forecasting Models

The practical applications of price forecasting models are numerous, empowering investors to make informed decisions and maximize their investment returns. These models can be used to:


 Identify Trading Opportunities: Forecast potential price movements to identify profitable entry and exit points for stock trades.

- Manage Risk: Assess potential downside risks and adjust investment strategies accordingly, minimizing losses and protecting capital.
- Optimize Portfolio Performance: Use price forecasting models to allocate assets strategically, diversifying portfolios and maximizing overall returns.
- Stay Informed: Stay abreast of market trends and anticipate potential price movements, making timely investment decisions.

Price forecasting models are indispensable tools for investors seeking to navigate the volatile stock market and make informed decisions. By leveraging these models, investors can gain valuable insights into future price movements of First Financial Northwest Inc FFNW stock on the Nasdaq exchange. By customizing models and considering company-specific factors, market conditions, and historical data, investors can maximize the accuracy of their predictions and optimize their investment strategies. Embrace the power of price forecasting models today and unlock the potential for increased returns and financial success.



Disclaimer: The information provided in this article is for educational purposes only and does not constitute financial advice. Investors should seek professional guidance before making any investment decisions.




Price-Forecasting Models for First Financial Northwest, Inc. FFNW Stock (NASDAQ Composite Components

Book 1351) by Ton Viet Ta


★★★★★ 4.4 out of 5
Language : English
File size : 1768 KB
Text-to-Speech : Enabled
Enhanced typesetting: Enabled
Print length : 75 pages
Screen Reader : Supported





Large Collieries Iron Mines Stone Iron And Tinplate Works: Unveiling the Heart of the Industrial Revolution

Step back in time and witness the transformative power of the Industrial Revolution. "Large Collieries Iron Mines Stone Iron And Tinplate Works" is a...



Unlocking the Secrets of Woody Plants: An In-Depth Exploration with Stephen Pallardy's Physiology of Woody Plants

: Embark on a captivating journey into the enigmatic world of woody plants with Stephen Pallardy's masterpiece, Physiology of Woody Plants. This comprehensive tome delves into...